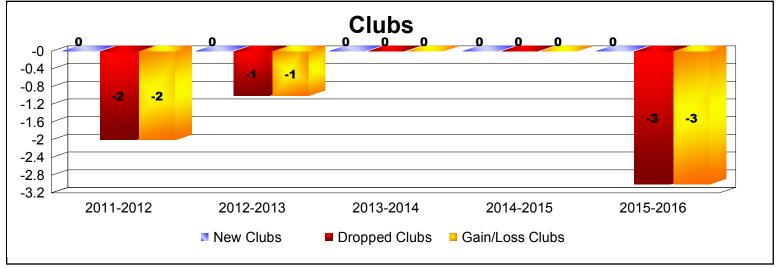
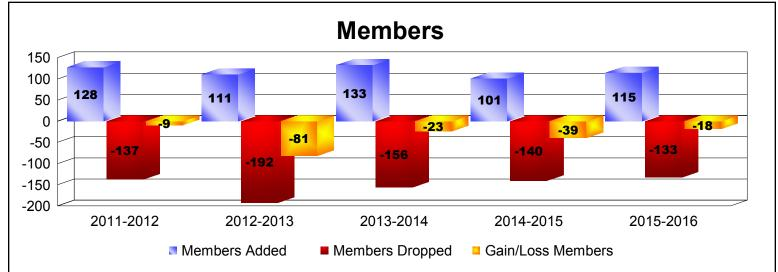
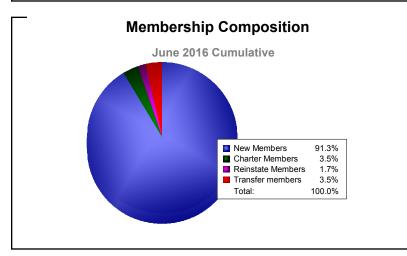
District 32 D

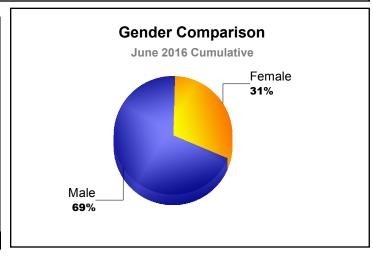
As of June 2016 Cumulative

Year	New Clubs	Dropped Clubs	Gain/ Loss Clubs	New Members	Charter Members	Reinstate Members	Transfer Members	Total Member Added	Total Members Dropped	Gain/ Loss Members
2011-2012	0	-2	-2	108	0	8	12	128	-137	-9
2012-2013	0	-1	-1	100	0	4	7	111	-192	-81
2013-2014	0	0	0	122	0	5	6	133	-156	-23
2014-2015	0	0	0	93	1	6	1	101	-140	-39
2015-2016	0	-3	-3	105	4	2	4	115	-133	-18
Average	0	-1	-1	106	1	5	6	118	-152	-34









MBR0065 Page 1 of 1 9/15/2016 10:41:46AM